


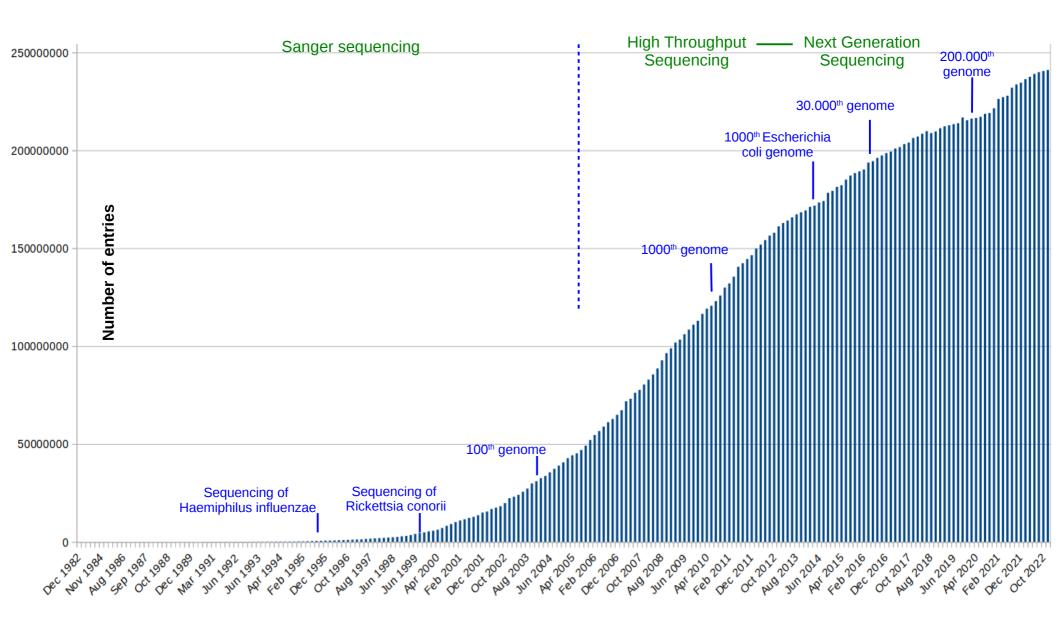
# NGS and Genomes assemblies

#### **Olivier Croce** - croce@unice.fr - bioinfomed.fr





(in blue): history of bacterial genomes sequencing



#### Data release

## Application and Challenge of 3rd Generation Sequencing for Clinical Bacterial Studies

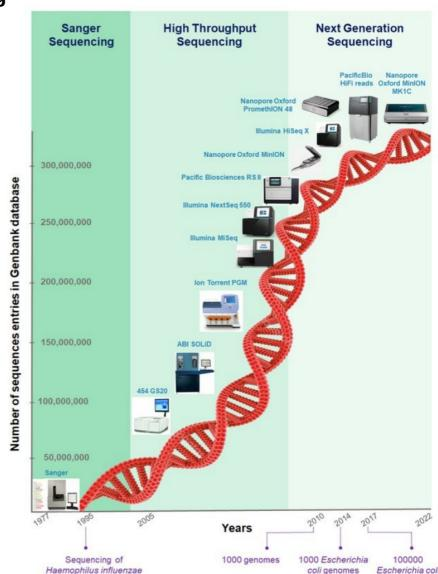
Mariem Ben Khedher, Kais Ghedira, Jean-Marc Rolain, Raymond Ruimy, Olivier Croce

International Journal of Molecular Sciences

(Int. J. Mol. Sci. 2022, 23(3), 1395; https://doi.org/10.3390/ijms23031395)

#### **Abstract**

Over the past 25 years, the powerful combination of genome sequencing and bioinformatics analysis has played a crucial role in interpreting information encoded in bacterial genomes. High-throughput sequencing technologies have paved the way towards understanding an increasingly wide range of biological questions. This revolution has enabled advances in areas ranging from genome composition to how proteins interact with nucleic acids. This has created unprecedented opportunities through the integration of genomic data into clinics for the diagnosis of genetic traits associated with disease. Since then, these technologies have continued to evolve, and recently, long-read sequencing has overcome previous limitations in terms of accuracy, thus expanding its applications in genomics, transcriptomics and metagenomics. In this review, we describe a brief history of the bacterial genome sequencing revolution and its application in public health and molecular epidemiology. We present a chronology that encompasses the various technological developments: whole-genome shotgun sequencing, high-throughput sequencing, long-read seguencing. We mainly discuss the application of next-generation seguencing to decipher bacterial genomes. Secondly, we highlight how long-read sequencing technologies go beyond the limitations of traditional short-read sequencing. We intend to provide a description of the guiding principles of the 3rd generation sequencing applications and ongoing improvements in the field of microbial medical research



genomes

#### Data release

- Submission of the sequence on public databases
- Not always => publication

#### 3 main public databases:

- EMBL-EBI ENA (European Nucleotide Archive) http://www.ebi.ac.uk/embl/
- GenBank (USA) NCBI http://www.ncbi.nlm.nih.gov/Genbank/
- DDBJ (DNA DataBank of Japon) CIB http://www.ddbj.nig.ac.jp/



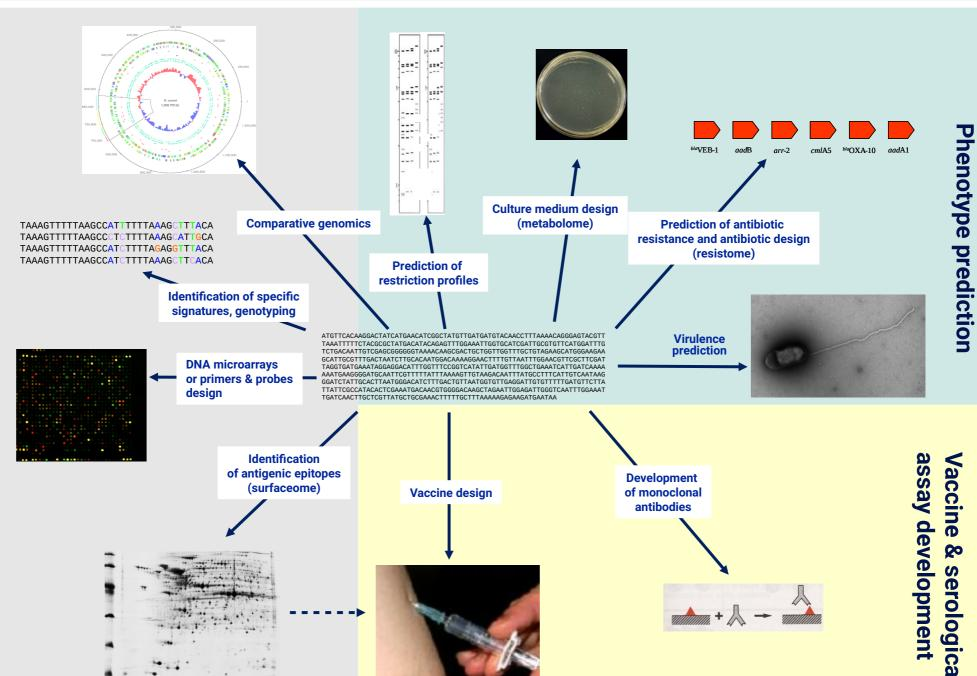




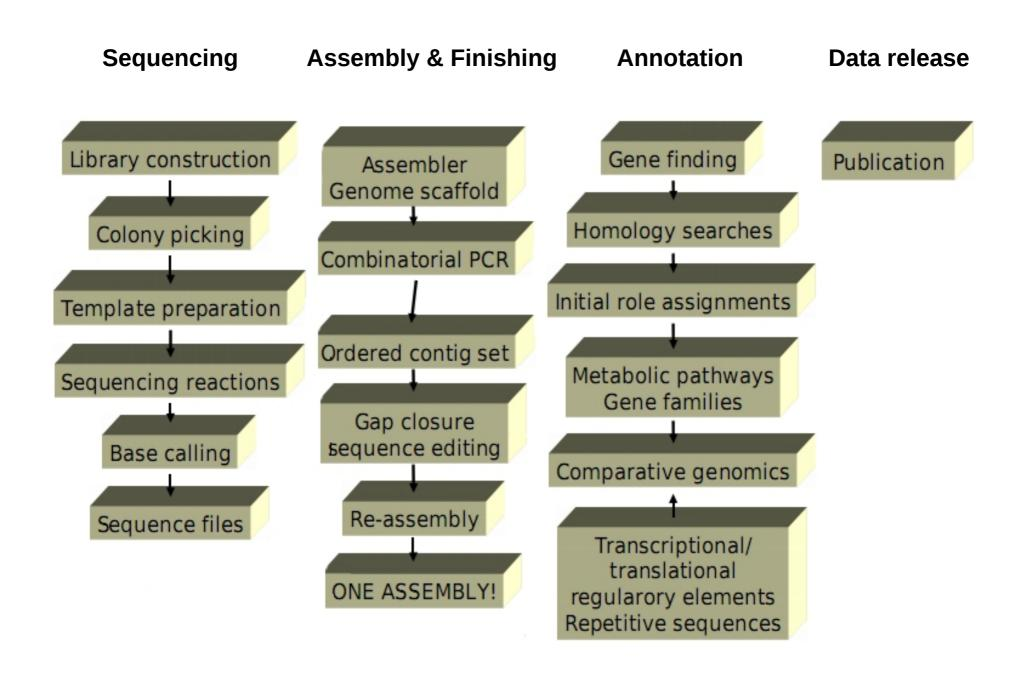
They are associated (International Nucleotide Sequence Database Collaboration) and exchange the same data which is periodically duplicated together

#### Contain:

- Sequences of DNA or RNA from various sequencers technologies and from many labs
  - \* Some genome fragments: one or more genes, intergenic sequences, parts of a genome
  - \* Completed genomes
  - \* mRNA, tRNA, rRNA (ie. 16s)
- Annotations



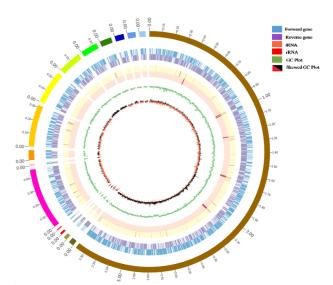
## From the bench to the publication



## Quality level of genomes

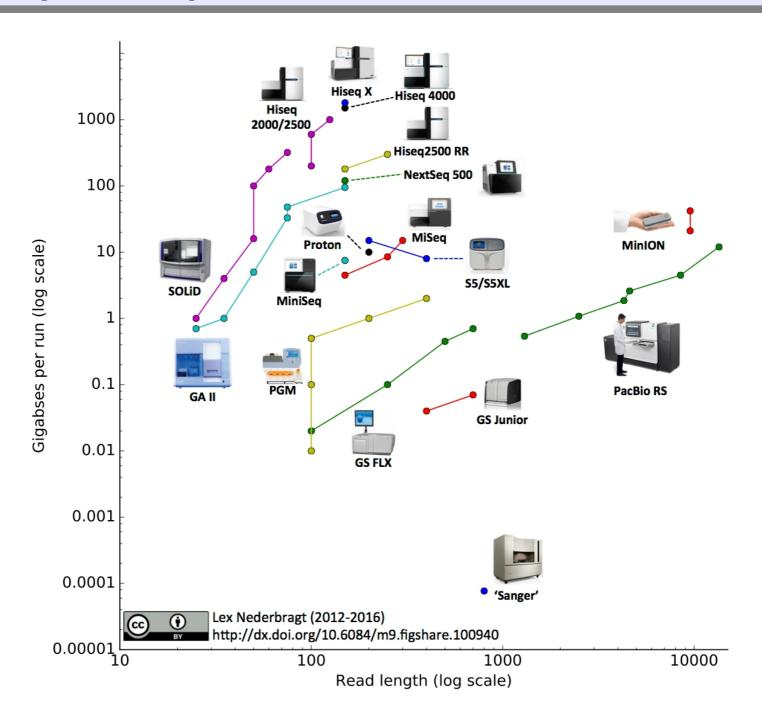
#### Genome must be completed with a high quality and annotated before the release

- The best, but very time consuming
- Actually, 90-95 % of a microorganism genome could be easy covered without finishing, but the 5-10 % remained can take many weeks or months to be ended
- Now easier using long reads sequencing



- Genome sequence should be uncompleted with a draft quality
  - Suppose most of the genes are sequenced (and identified)
  - Many eukaryote genomes are only draft genomes, because of the complexity of finishing
- In general, fundamental research usually performs high quality genomes and applicative research (industry, part of clinical) usually performs draft genomes
- > Depending of the project : time and experience (bioinformatician), money (coverage of NGS), organisms, the question to answer

## Sequencing technologies



## Principle of sequencing and assembly

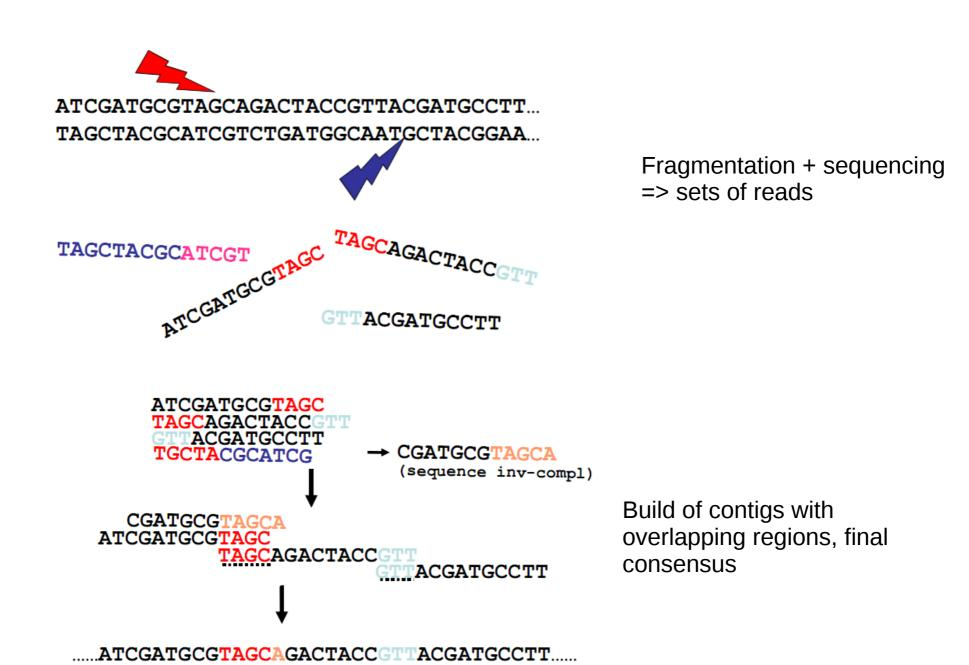


Sequencing step: reads have heterogeneous distribution



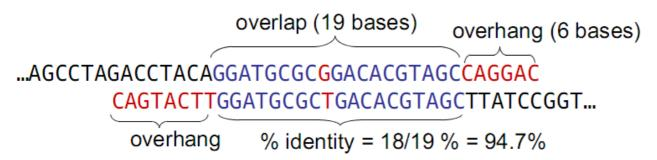
Assembly and finishing step

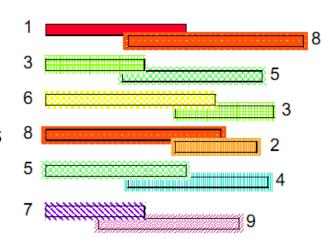
## Principle of sequencing and assembly



## Principle of sequencing and assembly

- Search for best pairings by comparing each sequence (and its reverse complement) against every others sequences to find the best overlapping
- List of best candidates with similarities criteria
- Best candidate is a compromise between :
- maximum overlap length region of similarity between regions
- minimum overhang length unaligned ends of the sequences
- maximum % identity in overlap region
- minimum repeat length

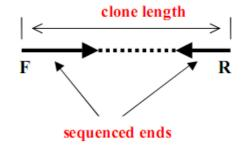




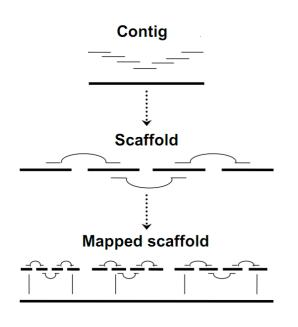
=> Many **assemblers** tools (=softwares) existed depending of sequencing technologies, libraries, the genomes size, etc...

## Constructions of library from genomes fragments

- Single-end (SE) (= shotgun) : reads sequenced independently
- Paired-end (PE), mate-pair (MP): reads are sequenced by pairs (2 reads per DNA fragment)
  - The distance between the reads is known (length of the insert), with some experimental uncertainty
  - Distance of insert depends of technology (ie. Illumina
  - ~150 nt for paired-end, ~1-5 kb mate-paired)



Why using PE/MP? length of reads is limited => assemble repetitive regions by using reads as "anchors"

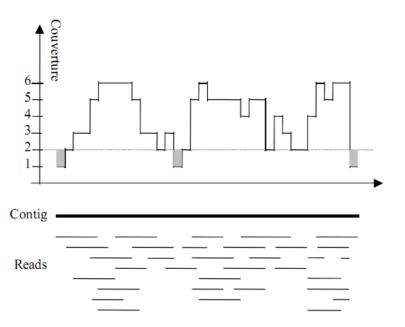


**Contigs**: group of overlapping reads, without gap

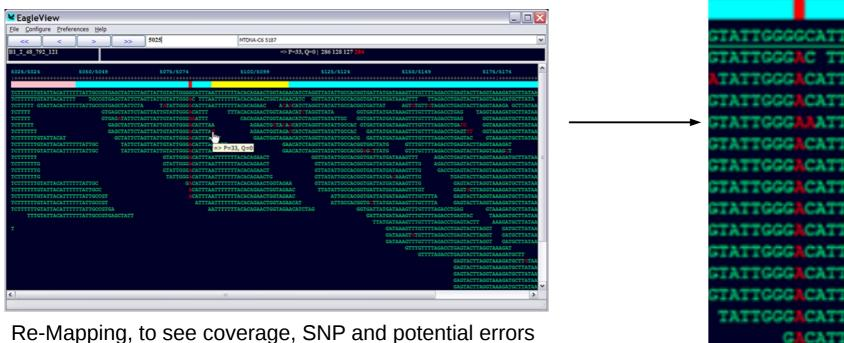
**Scaffold**: group of contigs order and in the same sens. Gap ("NNN") could existed and their length are known. Scaffolds exists only if a paired-ends (or mate pairs) sequencing was performed!

**Mapped scaffolds**: scaffolds mapped along a reference. Order, orientation and length of gaps are estimated, but not sure!

## Main remaining problems

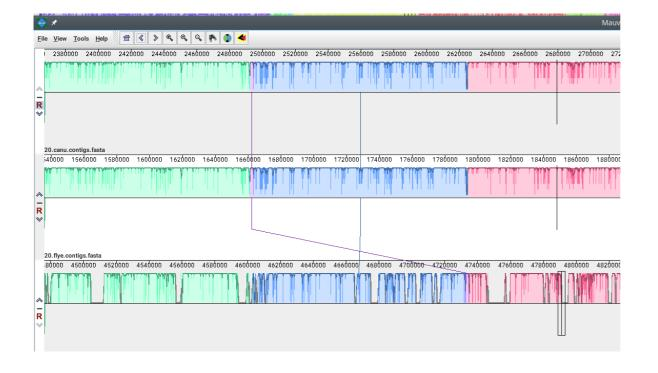


- Bad assembly of reads
- Low coverage of reads
- Bad insert size estimation
- Different orientation of contigs
- Error of sequencing
- Repeat sequence ambiguities



## Finishing

- (re)Mapping of reads along the assembled genome (or/and a reference)
- help to correct the low quality/coverage areas
- Check the order of contigs
- Check the redundancy of contigs (false contigs or true repeat contigs like rRNA operons)
- Compare synteny between multiple assemblers (global alignment)
- Fill the gaps by extending the boundaries of each gap using ends of mapping reads (or use PCR)
- Order (or reorder) contigs
- Disassemble some areas if they seem to be false



Bacillus cereus assemblies using 3 assemblers tools.

2 first genomes are very similar, the third show many differences

=> High improvement with new long-reads technology (MinIon Nanopore, PacBio)